



WALK MS PARTICIPANT CENTER GUIDE

walk to
create a world
free of MS

BE INSPIRED. GET CONNECTED. WALK MS.

1.800.486.6762





TABLE OF CONTENTS

BE INSPIRED. GET CONNECTED. WALK MS.

Why Use Online Fundraising Tools	2
Online Security	2
Participant Center	3
Guide to Online Fundraising	3
Personal Page.....	5
Address Book	7
Email	8
Follow-Ups.....	9
My Progress	10



WHY USE ONLINE FUNDRAISING TOOLS

Using online tools makes fundraising easier. And, participants who use personal pages raise more money!

- o Bike MS – \$883 v. \$468
- o Walk MS – \$473 v. \$232
- o MuckFest – \$210 v. \$136

GUIDE TO ONLINE FUNDRAISING

Each donation you collect brings us closer to a world free of MS. Your fundraising success is limited only by your imagination. Is there any greater feeling than knowing you have made an impact on the lives of those living with MS and their families?

ONLINE SECURITY

The National MS Society has made every effort to protect your information and the information of your donors.

We use industry standard SSL encryption techniques to make sure credit card information, password and personal information travel securely over the Internet.

PARTICIPANT CENTER

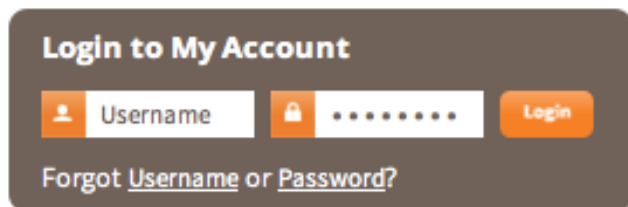
A customizable Participant Center is available to each registered participant. You can access the Participant Center by logging in through the 'Login to my Account' box with your username and password at the top of the screen.

PARTICIPANT CENTER FEATURES




- o Upload your personal address book.
- o Send emails to family, friends, co-workers or anyone else you would like to ask to sponsor you for Walk MS. We've even provided sample emails that you can use.
- o Send thank you emails to those who have donated to your fundraising efforts.
- o Monitor your fundraising progress – receive email notifications when someone has donated to your fundraising efforts.
- o Update your personal page – include your story, share your connection to MS and tell others why they should Join the Movement®.
- o Update your Fundraising Goal.
- o Learn what to do next – this box changes with suggestions to help you with your fundraising and get the most out of your Participant Center
- o Install the Fundraise with Facebook app – It allows your entire Facebook network to donate directly to you.

USERNAMES/PASSWORDS

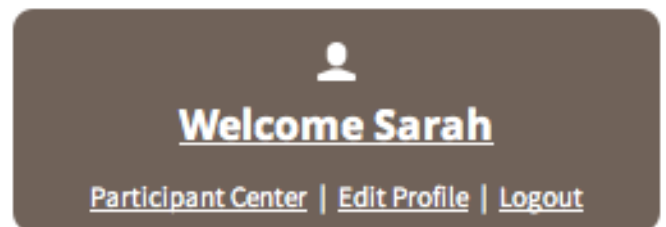
If you participated in a previous event or are a newly registered participant, you created a username and password. If you have forgotten your username or password, please call us at 1-800-344-4867.




Login to My Account

 Username  

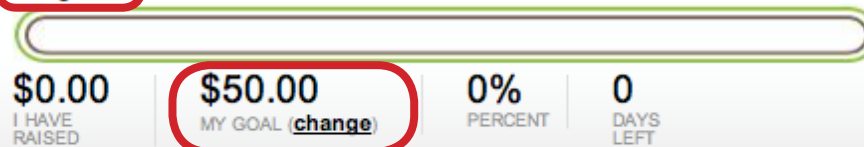
Forgot [Username](#) or [Password?](#)




Welcome Sarah
[Participant Center](#) | [Edit Profile](#) | [Logout](#)

Overview

Progress

[Send email](#)[Enter new gift](#)

What to do next? [Set up your personal page.](#)

WELCOME TO YOUR PARTICIPANT CENTER

Colorado, Denver - Walk MS 2013 presented by Wells Fargo Denver City Park

Thank you for connecting with the National MS Society and thousands of others by registering for Colorado, Denver - Walk MS 2013 presented by Wells Fargo on Saturday, May 04, 2013. Your participation and fundraising on behalf of Walk MS supports our vision to create a world free of MS.

[Add contacts to Address Book](#)[View your progress page](#)[Work with Personal Page](#)[Email Team](#)

Start using your Walk MS Participant Center!

Supporters that use our online fundraising tools on average raise much more than those who do not.

- NEED HELP? [Download the participant center guide](#)
- Set your fundraising goal and track your fundraising progress
- [Customize your personal fundraising page](#)
- [Recruit other walkers](#)
- [Send emails](#) requesting donations

You can also fundraise with Facebook

This app installs in just a few seconds on your Facebook page. It allows your entire Facebook network to [donate directly to you](#). Fundraising has never been quicker or easier. [Install the Fundraise with Facebook app.](#)

fundraise with
facebook

Message from Your Team Captain

Welcome to Team in Motion! I am so excited to see you all at Walk MS again this year. Just by joining the team you have helped to minimize the impact of MS, but I know you want to do more. I look forward to connecting, fundraising, cheering and walking with you! All the best, Jessica

PERSONAL PAGE

Your Personal Page is a unique web page asking friends and family to join your team or support you by making a donation.

- o Customize your page to share your story about why you have joined the movement to create a world free of MS.
- o Choose a layout for your personal page.
- o Create a personalized URL shortcut for easy reference.
- o Upload pictures to make your story more powerful.
- o Enable a thermometer showing dollars raised to personal fundraising goal.
- o Choose how you would like your donors to be listed on your page – by donor name only or name and amount of donations received.
- o Enable the blog feature to post updates about your fundraising success and event experience.

HOMEEMAILPROGRESSPERSONAL PAGE

Content

[View Personal Page](#)

Create a Custom URL: Edit
http://main.nationalmssociety.org/site/?px=10540013&pg=personal&fr_id=20762
This page is Public

Content
Photos/Video
Components

Title

Welcome to My Personal Page

Body

Font family Font size A abc W

B I U ABC [list icons]

Why I Participate:

Every hour of every day, someone is diagnosed with MS. That's why I registered for the Walk MS event. Walk MS is a day that connects friends, families, and coworkers. Each step we take brings us closer to a world free of MS.

About MS

I am asking you to support me in Walk MS because this is a cause that is meaningful to me. Millions of people are affected by MS and the challenges of living with its unpredictable symptoms. Multiple sclerosis interrupts the flow of information between the brain and the body and it stops people from moving. Every hour in the United States, someone is newly diagnosed with MS, a disease of the central nervous system. Symptoms range from numbness and tingling to blindness and paralysis. The progress, severity and specific symptoms of MS in any one person cannot yet be predicted, but advances in

Save Preview

HOME

EMAIL


PROGRESS

PERSONAL PAGE

Photos/Video

You may add either photos or a video to your page.

☒ Photos



Choose File

no file selected

Caption

Save/Upload

 or [remove photo](#)

No image

Choose File

no file selected

Caption

Save/Upload

Note: Not all page layouts support two photos. You might need to change your page layout if you do not see your second photo.

☐ Video

Content

Photos/Video

Components

HOME

EMAIL

PROGRESS

PERSONAL PAGE

Components

☒ **Status Thermometer** Thermometer showing dollars raised to personal fundraising goal.

☒ **Fundraising Honor Roll** Scrolling list of largest donations received.

☐ Show donor names only (do not show amounts)

☐ **Enable Personal Blog** Allows you to post updates when viewing your personal page.

Save

[Preview](#)

The Preview will open in a new window, but will not save your changes.

Content

Photos/Video

Components

ADDRESS BOOK

Keep it simple by uploading your existing address book from your personal email account. Click on “Import Contacts” to import contacts from another email application you use.

THE SOCIETY’S ONLINE FUNDRAISING TOOLS SUPPORT THE FOLLOWING:

- o Outlook/Outlook Express
- o AOL
- o Yahoo! Mail
- o gMail
- o Generic CSV

You can also upload a .csv file exported from another email client. Add contacts manually by choosing “Add a contact” and typing in each contact name and e-mail address.

HOMEEMAILPROGRESSPERSONAL PAGE

Contacts

Compose Message

Add to Group

Delete

Email All

Search **contacts** by name or email

Search

IndividualsGroups

Name	Groups	Email		Page	Donations
		Sent	Opened	Visits	Amount
<input type="checkbox"/> <no name>		0	0	0	\$0.00
<input type="checkbox"/> <no name>		0	0	0	\$0.00
<input type="checkbox"/> <no name>		0	0	0	\$0.00

Compose

Drafts

Sent

Contacts

+ Import contacts

+ Add a contact

EMAIL

The email section allows you to send messages to your friends, family and co-workers to ask for donations in support of your participation.

EMAIL OPTIONS

- o Thank those who have made a donation
- o Recruit team members
- o Solicit donations
- o Communicate with your team

Corresponding messaging is available for each Email Option. There is also event stationery and a blank template.

Note: If you would rather email from your personal email account, you can copy and paste any of the content into an email and send.

The screenshot shows a web application interface with a top navigation bar containing four tabs: HOME, EMAIL, PROGRESS, and PERSONAL PAGE. The EMAIL tab is selected and highlighted with a red circle. Below the navigation bar is the 'Compose Message' section. On the right side of this section is a vertical menu with four options: Compose, Drafts, Sent, and Contacts. The 'Compose' option is highlighted with a red circle. The main 'Compose Message' area contains a 'To:' field with a placeholder text explaining that contacts from the Address Book will be suggested. Below the 'To:' field is a 'Subject:' field. A red circle highlights a section below the subject field that includes a link 'Use a template' and a description 'Use a suggested message to email your friends.' Below this is a checkbox for 'Include personalized greeting (What's this?)'. At the bottom of the highlighted section is a rich text editor toolbar with various formatting options like bold, italic, underline, font family, font size, text color, background color, bulleted list, numbered list, link, unlink, and undo/redo.

FOLLOW-UPS

This section allows you to manage your contact list by monitoring emails you have sent and by sorting and filtering various groups within your list.

FILTERING OPTIONS

- o By Donor Status – have or have not donated
- o By Never Emailed Status – have not contacted
- o By Needs Follow-Up Status – need to send an email, a follow-up email
- o By Unthanked Donors Status – need to send a thank you message
- o By Past Team Members Status – past team members that have not joined your team
- o By Team Status – current team members

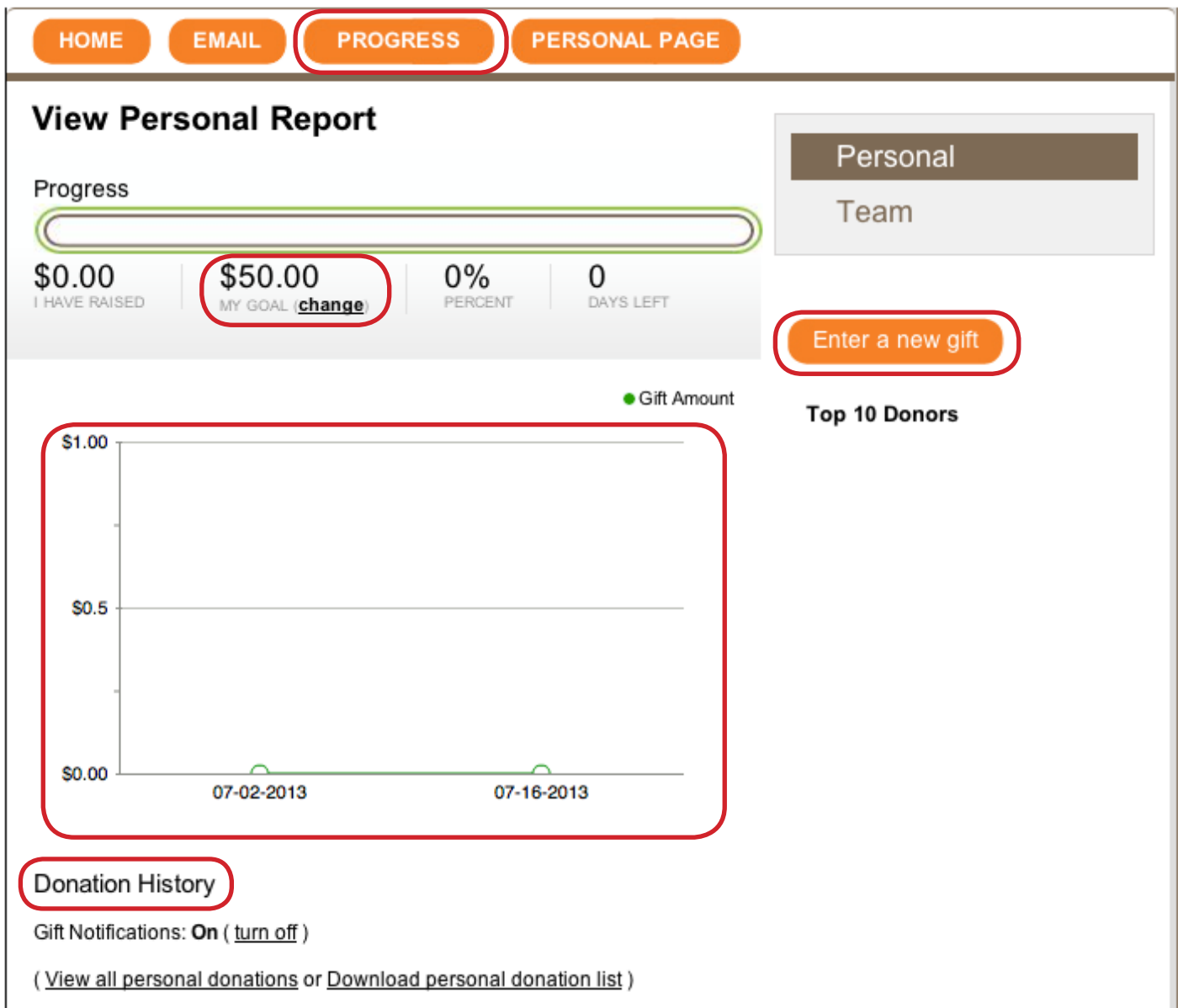
The screenshot displays the 'Participant Center' interface. At the top, there are four orange tabs: 'HOME', 'EMAIL' (which is selected and circled in red), 'PROGRESS', and 'PERSONAL PAGE'. Below the tabs, the 'Contacts' section is visible. It includes a toolbar with 'Compose Message', 'Add to Group', and 'Delete' buttons, and a search bar labeled 'Search contacts by name or email'. To the right of the main content area, there is a sidebar with a list of email folders: 'Compose', 'Drafts', 'Sent', and 'Contacts' (which is highlighted in a dark brown bar). Below the sidebar, there are two orange buttons: '+ Import contacts' and '+ Create Group'. In the main content area, under the 'Groups' tab (which is also circled in red), there is a list of filter options: 'Groups', 'Donors', 'Non-Donors', 'Never Emailed', 'Needs follow-up', and 'Unthanked Donors'. The 'Needs follow-up' option is highlighted with a red rounded rectangle. The main table shows a single row with the header 'Name' and the value '<no name>'. The table has a checkbox column on the left and a name column on the right.

MY PROGRESS

The My Progress section allows you to monitor your personal fundraising progress based on the components chosen.

MY PROGRESS FEATURES

- o View your monthly progress with a chart showing your fundraising success
- o Track the number of gifts you have received
- o View your gift history
- o Change your fundraising goal
- o Enter a new gift – checks & cash that you receive from donors



BE INSPIRED. GET CONNECTED. WALK MS.

MSwalk.com or 1.800.486.6762